Upper San Gabriel River Steering Committee Meeting Greater Los Angeles County Integrated Regional Water Management Plan (IRWMP) March 29, 2007

UDE INVERSE BINYER

MALCOLM

Agenda

- Introductions
- Update from last Leadership Committee
- Prop. 50 and 84 Updates
- Prioritization Framework
- Activities in May and June: Project Identification/Integration
- Leadership Committee April 5 Meeting
 - Review of Draft Agenda
 - Direction to Chair
- Future Agenda Items/Other Items
- Schedule

Update from Last Leadership Committee Meeting

Prop. 50 and 84 Updates

- \$64M remaining from Prop. 50 (after last week's SWRCB hearing)
- \$145 million proposed from Prop. 84 IRWM program available Statewide in FY 07-08 (from Governor's proposed budget)
- Application schedule:
 - Draft PSP out in June 2007
 - Final PSP out in September 2007
 - Applications due some time before end of 2007
 - Funds available by June 2008

Conceptual Project Prioritization Framework

Key Issues

- Identify the Best Projects, or the Best Projects for a Grant Application?
- Review Every Project or a Subset?
- Project Data Limitations
 - Short vs. Long Form, Excel Spreadsheet
 - Reliability?
- Respond to Local Priorities?
- Others?

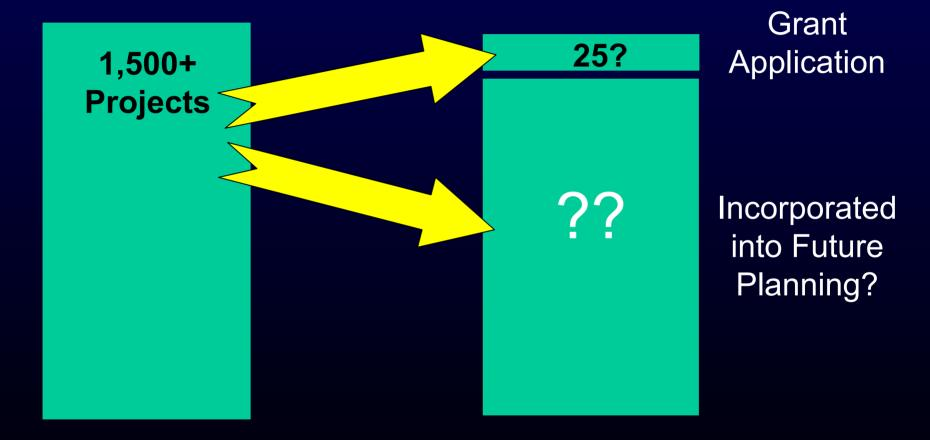
IRWMP Objectives and Targets

×

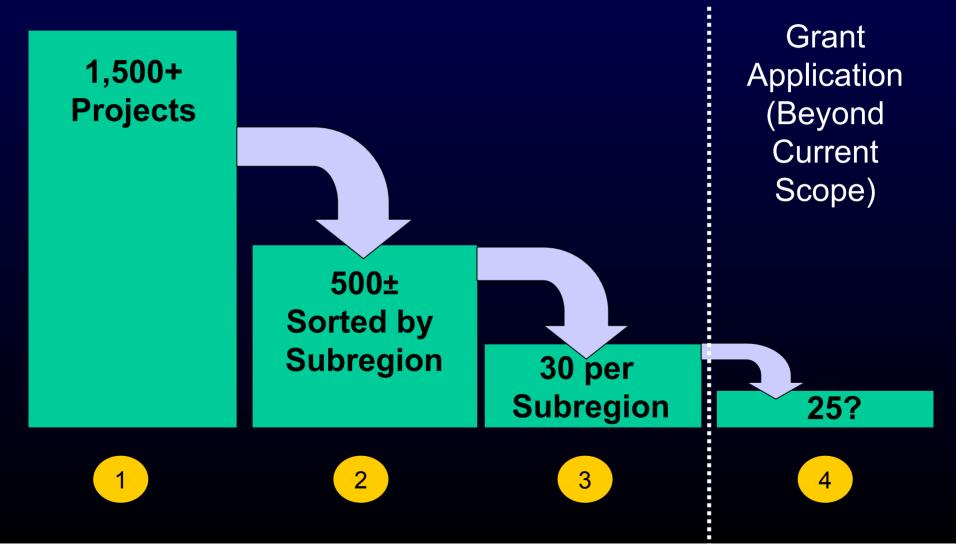
Possible Prioritization Factors

- Offer Multiple Benefits
- Consistent with Objectives
- Contribute to Planning Targets
- Respond to Local Priorities
- Competitive for Implementation Funding
 - Meet unidentified DWR "Standards"

Task and Dilemma

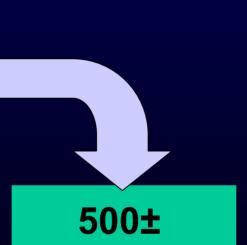


Conceptual Process



Initial Screening

1,500+



 Sort by Benefits: Quantified or Not?

 Assumes Projects with Quantified Benefits are more likely to meet Documentation Requirements for a Grant Application





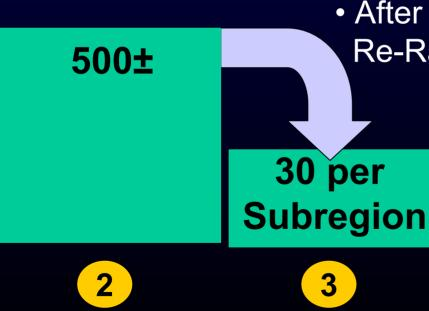
Apply Prioritization Framework

• Consultant Team generates List of 30 top-ranked projects for each Subregion

• Steering Committee selects 10 projects for Integration Exercise





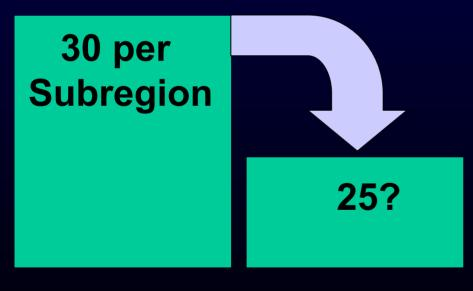


Select Projects for Grant Application*

4

• Generate List of High-Priority Projects

• Adopted by Leadership Committee





* Beyond current scope

Initial Screening Tool



- Quantified Benefits?
- Other Factors?

Prioritization Framework

2 -> 3

- Multiple Benefits
- Quantified Benefits
 - Degree of Benefit Bias for Large Projects?
 - Relative Contribution?
 - "Minimum" Benefit Level?
- Subregional Weighting Criteria?

Subregional Weighting Factors?

- Improve Water Supply
- Improve Water Quality
- Enhance Habitat
- Enhance Open Space and Recreation
- Sustain Infrastructure for Local Communities

Potential Weighting Methodology

- Use Statistical Measure to Generate Weighting Factors
 - Limit Subjective Assignment of Values
 - Consistency between Subregions
 - Low-Ranked Factors are not Excessively Penalized

Conceptual Objective Weighting

Hypothetical Ranking Weighting Factor

Improve Water Supply 1 **Improve** Water Quality 2 **Enhance Habitat** 3 **Enhance Open Space and** 4 Recreation **Sustain Infrastructure for** 5 **Local Communities**









14

Additional Project Selection Factors

4 (for Grant Application)

- Readiness to Proceed
- Local Support / Visibility
- Integration Across Org. / Subregions
- Feasibility

3

- Availability of Local Match
- Others?

Example: Multi-Purpose Ranking

ID	Objective	Prof	sci Prois	sci 2 proi	53 Pro	sol A Proj	50 ¹⁵ Proj	sci ⁰ proi	scil pro	51.8 P101	sto prost
G1	Improve Water Supply	V			√	√	√			√	
G2	Improve Water Quality (TMDLs)	√	√		√	√	√				
G3	Enhance Habitat	√		√				√			✓
G4	Enhance Open Space, Recreation	√		1		~				~	
G5	Sustain Communities	√				~	~				
TOTAL (out of 10):		5	1	2	2	4	3	1	0	2	1
	RANK:	1	7	4	4	2	3	7	10	4	7

Projects that address multiple objectives would rank highest

Example: Weighted Ranking

ID	Objective	Rank	Weighted Score	Pro	10 PC	13 P10	213 PC	200 PC	13 P10	100 P10	100 Pro	123 P10	the price	61
A	Improve Water Supply	1	28	28	0	0	28	28	28	0	0	28	0	
В	Improve Water Quality (TMDLs)	2	23	23	23	0	23	23	23	0	0	0	0	
C	Enhance Habitat	3	19	19	0	19	0	0	0	19	0	0	19	
D	Enhance Open Space, Recreation	4	16	16	0	16	0	16	0	0	0	16	0	
E	Sustain Communities	5	14	14	0	0	0	14	14	0	0	0	0	
		TOTAL:	100	100	23	35	51	81	65	19	0	44	19	
RANK:				1	7	6	4	2	3	8	10	5	8	

Projects that address multiple and/or higher priority objectives would score high

Example: Combined Scoring

ID	Priorities	Profe	profe	profe	profe	ot A Profession	profe	,t ⁶ proif	ol Proi	ct ⁸ profe	al ⁹ Project ¹	<i>.</i> .
P1	Readiness to Proceed	5	4	3	2	1		5		3		
P2	Local Support/Visibility				5	4	3	2			5	
P3	Integration Across Organizations / Sub-Regions		4	3		5	4	3		1		
P4	Feasibility	5	4	3	2	1		5		3	2	
P5	Local Match			5	4	3	2	1		5	4	
TOTAL:			12	14	13	14	9	16	0	12	11	
RANK:		8	5	2	4	2	9	1	10	5	7	
Weighted Score + Priorities												
Weighted Objectives Total (out of 50):		50	12	18	26	41	33	10	0	22	10	
Priority Total (out of 50):		20	24	28	26	28	18	32	0	24	22	
	TOTAL (out of 100):	70	36	46	52	69	51	42	0	46	32	
	RANK:	1	8	6	3	2	4	7	10	5	9	

Projects that address multiple and higher priority objectives and would **be highly competitive** for the next round of funding would score high

Next Steps

- Review by Other Steering Committees
- Draft Technical Memo
 - Specific Recommendations based on Steering Committee input
- Consideration by Leadership Committee
- Update Project Information
 - Uddate/Add Quantified Benefits & Location Info
 - Deadling: 5pm on April 30th
- Begin Prioritization May 1
- Project Integration May/June



Leadership Committee April 5 Meeting

Review of Draft Agenda

Direction to Chair

Future Agenda Items/ Other Items